



Journal of Scientific Perspectives

Volume 4, Issue 2, Year 2020, pp. 157-168 E - ISSN: 2587-3008 URL: https://ratingacademy.com.tr/ojs/index.php/jsp DOI: https://doi.org/10.26900/jsp.4.013 *Research Article*

THE EFFECTS OF POTASSIUM APPLICATIONS ON DROUGHT STRESS IN SUGAR BEET: PART I. SUGAR BEET QUALITY COMPONENTS

Gizem AKSU* & Hamit ALTAY**

* Canakkale Onsekiz Mart University, Faculty of Agriculture, Department of Soil Science and Plant Nutrition, TURKEY, e-mail: gizemaksu@comu.edu.tr ORCID: https://orcid.org/0000-0003-2014-9454

** Canakkale Onsekiz Mart University, Faculty of Agriculture, Department of Soil Science and Plant Nutrition, TURKEY, e-mail: haltay@comu.edu.tr ORCID: https://orcid.org/0000-0003-3872-500X

Received: 5 December 2019, Accepted: 25 March 2020

ABSTRACT

This is the first in a series of papers describing the effects of potassium applications on drought stress in sugar beet. Drought stress is the stress to which there is the most exposure in agricultural areas. In this research, the effect of potassium applications under drought stress on some quality parameters of sugar beet, which is a strategic plant, was investigated. In the experiment, irrigation levels were kept at 33%, 66% and 100% of field capacity. Different doses (10-20-40-80 mg kg-1) of potassium were applied to the plants. The plants were grown in the growth chamber under controlled conditions (day/night 16/8 hours, 25/15 0C, 60-70% humidity). A comparison of the plants irrigated at the level of 100% of the field capacity and stressed plants showed that the root sugar content decreased by 53.18% and 65.1%, and shoot sugar content by 20.8% and 17.8% respectively at 66% and 33% irrigation levels. Root white sugar content (58.61 mg g-1) was obtained at the dose of 10 mg kg-1 potassium level, while the lowest (32.61 mg g-1) was obtained at the dose of 80 mg kg-1 potassium level. Shoot protein content has increased significantly with an increasing level of potassium under drought (33% and 66%) condition. The root α -amino nitrogen content decreased under drought stress with increasing potassium concentrations while it increased in non-stressed plants. According to the results obtained from the experiment, the potassium applied to the plants under drought stress led to the increase of the root sugar, root white sugar content and shoot protein content the reduction of root α amino nitrogen content. Therefore, it can be said that potassium may play a critical role in reducing the negative effect of drought stress in sugar beet.

Key Words: Drought, Irrigation, Potassium, Sugar Beet.

1. INTRODUCTION

Stress is defined as factors that preventing plant growth. According to Levitt, stress factors are divided into biotic and abiotic (Levitt, 1980). In the world, only 10% of the areas available for agriculture are not faced with any environmental stress factors (Dudal 1976). The remaining 90% of the area is under the influence of 26% drought stress, 20% salt stress, 15% cold and frost stress and 29% other stresses (Blum 1986; Ashraf 1994). Global warming is caused by climate changes that may increase drought stress. Drought is one of the main abiotic factors that limit plant growth and crop productivity (Farooq et al., 2009). Approximately 45% of the world's agricultural land is constantly exposed to drought stress (Asraf and Foolad 2007). Drought stress negatively affects of plant metabolism and plant undergoes significant changes under drought stress. These can result in plants being smaller than the normal size, early maturation, a decrease or increase in root length, an increase in root-shoot ratio, a decrease in the leaf area and weight and leaf curl (Karamanos and Papatheohari 1999; Terzi and Kadıoğlu 2006; Cattivelli et al. 2008, Jaleel et al. 2009). It has also been determined that drought stress leads to a decrease in the amount of photosynthetic pigment in plant leaves (Richardson et al. 2004). Plants increased synthesis of osmoprotectants to cope with drought stress (Fayez and Bazaid 2014). When plants are exposed to stress, they take various ions from the soil solution or synthesize some organic compounds, thereby reducing their osmotic potential (Ashraf 1994; Yordanov et al. 2003). Considering the basic function of potassium, which provides water balance, fertilizers with sufficient amount of potassium can give high yield in stress conditions (Kemmler and Krauss 1989). Plant needs higher amounts potassium for photosynthesis and assimilates transport (Wang et al. 2015). Sufficient levels of potassium increase drought resistance of plant (Eakes et al. 1991). The aim of this research is to determine the effect of potassium applications on some quality components of sugar beet, which is a strategic plant, under drought stress and to try to clarify the relationship between drought stress and potassium.

2. MATERIAL METHOD

2.1 Plant Growth

In this study, washed sand, with a pH of 8.2 and electrical conductivity of 75 μ M cm⁻¹, was used. The sand was filled into 25X50 cm plastic sapling production bags. Resistive soil moisture sensors were put inside the sand to control the moisture level. Moisture sensors were calibrated with a device designed using an Arduino developer card, and irrigation was carried out according to the data received from that device (K121 et al. 2018). Irrigation levels were kept at 33%, 66% and 100% of field capacity. Serenad varieties of sugar beet (*Beta vulgaris* L.) plants were grown in the climate room under controlled conditions (day/night 16/8 hours, 25/15 $^{\circ}$ C, 60-70% humidity). Different doses (10-20-40-80 mg kg⁻¹) of potassium were applied to the plants with a potassium phosphate source. Plants were grown considering the 1: 0.8: 1.2, N: P: K ratio (Adiloglu and Guler 2002), with 3 replicates for 4 months. Plants were harvested after sampling the leaves for relative water content and membrane damage.

2.2 Protein content (µg g-1)

Samples of 500 mg were taken from plant leaves and ground in liquid nitrogen and added 1.5 ml of phosphorus buffer (pH 7). The samples were centrifuged at 4°C for 20 minutes at 14000 rpm. A sample of 5 μ l, 450 μ l distilled water and 5 ml Bradford reagent were added to the tubes and incubated for 15 minutes at room temperature. The samples were read in a spectrophotometer (UV/Vis) at 595 nm wavelength. Protein standards were prepared with bovine serum albumin between 0-100 μ g ml⁻¹ (Bradford, 1976).

2.3 Sugar content (mg g⁻¹)

The shoot and root samples were dried in an oven for 48 hours at 65 °C and ground. Samples of 50 mg were taken and 2 ml of 70% ethyl alcohol was added. The mixture was incubated in a hot water bath at 80°C for 60 minutes. The samples were centrifuged for 20 minutes at 3500 rpm. Supernatant of 1000 μ l, 300 μ L 5% phenol and 2000 μ l concentrated sulfuric acid were put into the tubes and the reaction mixture was vortexed. The samples were read in a spectrophotometer (UV/Vis) at 488 nm wavelength. Sugar content was calculated with standard graphic prepared with sucrose (Dubois, 1956).

2.4 α-amino nitrogen content (mg kg⁻¹)

Amino-nitrogen content was determined with a spectrophotometer (UV/Vis) at 623 nm wavelength using the copper method (International Commission for Uniform Methods of Sugar Analysis, 2007).

2.5 White sugar content (mg g⁻¹)

White sugar content was calculated by using the data of sugar content of roots, root α -amino nitrogen content, root Na and K content by the following equation (Reinefeld et al. 1974).

White sugar content=Sugar content- $(0.343(Na+K)+(0.094*\alpha-amino nitrogen)+0.29)$

2.6 Statistical analysis

Analysis of variance (ANOVA) was performed using the general linear model (PROC GLM) procedure of R program. The variance analysis was done based on the following model:

 $Yijk = \mu + Gi + Sj + (GS)ij + Mk + eijk$

Where:

Yijk: observed value

 μ : grand mean

Gi: effect of irrigation i (i=1, 2, 3)

Sj: effect of potassium j (j=1, 2, 3, 4)

(GS)ij: effect of irrigation x effect of potassium

Mk: effect of replication k (k = 1, 2, 3)

eijk: random error term

Variance analysis (ANOVA) was performed by using the statistical package program using the GLM procedure. Differences between applications were determined by the Tukey multiple comparison test (P < 0.05).

3. RESULTS

According to the results of variance analysis, the effect of irrigation x potassium interaction shoot sugar content, root sugar content, root white sugar content was statistically significant ($P \le 0.01$). In addition, it was determined that the effect of irrigation and potassium applications on shoot sugar content, root sugar content, root white sugar content were statistically significant (Table 1).

Source of Variation	Df	Shoot sugar content	Root sugar content	Root white sugar content
Irrigation	2	8061.41**	141.322**	8030.82**
Potassium (K)	3	1494.27**	2.551*	1486.15**
Irrigation * K	6	555.52**	18.465**	555.87**
Error	22	1.49	0.637	1.49

Table 1. Mean squares for shoot sugar content, root sugar content, root white sugar content

*, ** Indicates significant difference at $P \le 0.05$, $P \le 0.01$ respectively. Df: Degrees of freedom.

Shoot sugar content increased with the increase of irrigation levels to 26.34, 25.38 and 32.04 mg g⁻¹ respectively. Shoot sugar content increased with potassium applications up until the 80 mg kg⁻¹ potassium application (Table 2). The lowest shoot sugar content (5.29 mg g⁻¹) was obtained at the 66% irrigation level and 80 mg kg⁻¹ potassium application, the highest shoot sugar content (8.94 mg g⁻¹) at the 100% irrigation level and 80 mg kg⁻¹ potassium application (Table 2). When the root sugar content is considered, it is observed that root sugar content increases with increasing irrigation levels and increasing potassium applications. The lowest root sugar content (22.04 mg g⁻¹) was obtained at the 33% irrigation level and 20 mg kg⁻¹ potassium application, the highest root sugar content (99.945 mg g⁻¹) at the 100% irrigation level and 80 mg kg⁻¹ potassium application level and 80 mg kg⁻¹ potassium application (Table 2).

Table 2. Mean values of shoot sugar content, root sugar content

	In	igation (Field	Irrigation (Field Capacity)					
K (mg kg ⁻¹)	33%	66%	100%	Mean	33%	66%	100%	Mean
	S	hoot sugar co	ontent (mg g ⁻¹	Root sugar content (mg g ⁻¹)				
10	28.43 cde	25.02fg	30.50 bc	27.98 AB	25.79 fg	23.91 gh	47.99 d	32.56 D
20	25.82 ef	29.16 cd	30.57 bc	28.51 A	22.04 h	29.28 f	57.12 c	36.15 C
40	26.23 def	24.97 f	32.84 ab	28.01 AB	33.20 e	33.31 e	94.54 b	53.68 B
80	24.90 f	22.37 g	34.25 a	27.18 B	23.36 gh	53.54 c	99.45 a	58.78 A
Mean	26.34 B	25.38 B	32.04 A		26.10 C	35.01 B	74.78 A	

[†]The differences between the interaction potassium and Irrigation means having different lower case letters in a column are statistically significant at 0.05 alpha level. ^{††}The differences between the potassium means having different capital letters in a column are statistically significant at 0.05 alpha level. The differences between the irrigation means having different capital letters in a line are statistically significant at 0.05 alpha level.

White sugar content of roots is given in Table 3. White sugar content of roots increased with the increase of irrigation levels and potassium applications. The lowest root white sugar content (21.98 mg g⁻¹) was obtained at 33% irrigation level and 20 mg kg⁻¹ potassium application, the highest root white sugar content (99.24 mg g⁻¹) at 100% irrigation and 80 mg kg⁻¹ potassium application.

AKSU & ALTAY / The Effects of Potassium Applications on Drought Stress in Sugar Beet: Part I. Sugar Beet Quality Components

Irrigation (Field Capacity)									
K (mg kg ⁻¹)	33% 66% 100%			Mean					
Root white sugar content (mg g ⁻¹)									
10	25.73fg	23.84 gh	47.85 d	32.47 D					
20	21.98 h	29.20 f	56.95 c	36.05 C					
40	33.10 e	33.20 e	94.35 b	53.55 B					
80	23.22gh	53.38c	99.24 a	58.61 A					
Mean	26.01 C	34.90 B	74.60 A						

Table 3. Mean	values	of root	white	sugar	content
---------------	--------	---------	-------	-------	---------

[†]The differences between the interaction potassium and Irrigation means having different lower case letters in a column are statistically significant at 0.05 alpha level. ^{††}The differences between the potassium means having different capital letters in a column are statistically significant at 0.05 alpha level. The differences between the irrigation means having different capital letters in a line are statistically significant at 0.05 alpha level.

According to the results of variance analysis, the effect of irrigation x potassium interaction shoot protein content and root α -amino nitrogen content was statistically significant (P \leq 0.01). In addition, it was determined that the effect of irrigation and potassium applications on shoot protein content and root α -amino nitrogen content were statistically significant (Table 4).

Source of Variation	Df	Shoot protein content	Root α-amino nitrogen content		
Irrigation	2	119039**	82.1126**		
Potassium (K) 3		32097**	72.6078**		
Irrigation * K	Irrigation * K 6 20262**		94.1099**		
Error 22		95	0.0261		

Table 4. Mean squares for shoot protein content, root α-amino nitrogen content

*, ** Indicates significant difference at $P \le 0.05$, $P \le 0.01$ respectively. Df: Degrees of freedom.

Shoot protein content showed an irregular change and decreased with irrigation levels to 688, 473 and 610 μ g g⁻¹ respectively. Protein content of shoots increased with the increase of potassium applications. The lowest shoot protein content (433 μ g g⁻¹) was obtained at the 66% irrigation level and 10 mg kg⁻¹ potassium application, the highest shoot protein content (900 μ g g⁻¹) at the 33% irrigation level and 80 mg kg⁻¹ potassium application (Table 5). Root α -amino nitrogen content increases with increasing irrigation levels to 14.11, 16.13 and 19.30 mg kg⁻¹ respectively. Root α -amino nitrogen content decreased with potassium applications up until the 80 mg kg⁻¹ potassium application. The lowest Root α -amino nitrogen content (11.29 mg kg⁻¹) was obtained at the 33% irrigation level and 20 mg kg⁻¹ potassium application, the highest root α -amino nitrogen content (29.37 mg kg⁻¹) at the 100% irrigation level and 80 mg kg⁻¹ potassium application.

161

	Irrigation (Field Capacity)					Irrigation (Field Capacity)				
K (mg kg ⁻¹)	33%	66%	100%	Mean	33%	66%	100%	Mean		
		Shoot protein	n content (µg g	g ⁻¹)	Root α-amino nitrogen content (mg kg ⁻¹)					
10	552 e	433 g	588 d	524 C	17.22 d	24.51 b	14.87 e	18.86 A		
20	596 d	483f	645 c	574 B	11.29 1	14.47 ef	14.23 f	13.33 C		
40	707 b	453 fg	603 d	588 B	13.69 g	12.28 h	18.71 c	14.90 B		
80	900 a	525e	603 d	676 A	14.22 f	13.26 g	29.37 a	18.95 A		
Mean	688 A	473C	610 B		14.11 C	16.13 B	19.30 A			

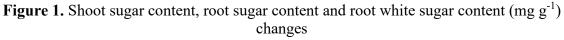
Table 5. Mean values of shoot protein content, root α -amino nitrogen content

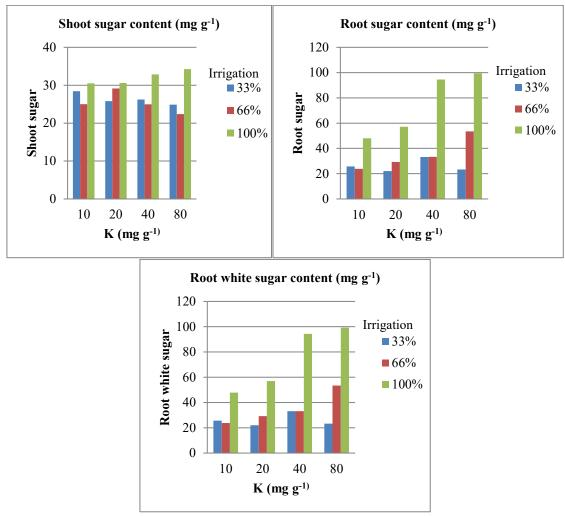
[†]The differences between the interaction potassium and Irrigation means having different lower case letters in a column are statistically significant at 0.05 alpha level. [†]†The differences between the potassium means having different capital letters in a column are statistically significant at 0.05 alpha level. The differences between the irrigation means having different capital letters in a line are statistically significant at 0.05 alpha level.

4. **DISCUSSION**

The accumulation of soluble sugar in plants is a response to drought stress (Zhang et al. 2009). Under drought, sugar beet sucrose storage has been found to be decreased as a result of the accumulation of ions and solutes (Hoffmann, 2010). According to the results, shoot sugar content has increased with increasing irrigation levels (Figure 1). Shoot sugar content is lower in stressed plants than plants grown under normal conditions. In the same way root sugar content increased with irrigation levels. A comparison of the plants irrigated at the level of 100% of the field capacity and stressed plants showed that the root sugar content decreased by 53.18% and 65.1%, and shoot sugar content by 20.8% and 17.8% respectively at 66% and 33% irrigation levels (Table 2). Our results are not in parallel with Shehata et al. (2000) study they found that growth and yield of sugar beet shoot were affected by drought more than the roots.

Many studies show that sugar beet reduced growth and increased sugar concentration in roots for a response to water shortage (Ucan and Gencoglan 2004, Mahmouda et al., 2018, Mansuri et al., 2018). In contrast to these studies according to our results root sugar content showed an important increment in response to the increasing levels of irrigation (Figure 1). In this study, the highest root sugar content (74.78 mg g⁻¹) was obtained at the 100% irrigation level, while the lowest (26.1 mg g⁻¹) was obtained at the 33% irrigation level. According to other researcher sugar content increased with irrigation levels (Yonts, 2011, Ghamarnia et al. 2012) and our results are in parallel with these studies.





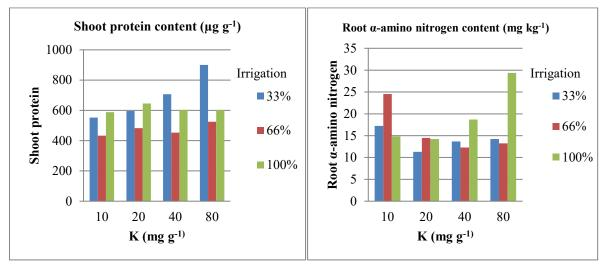
Potassium raises synthesis of carbohydrates therefore recoverable sugar content of beet was increased by increasing in potassium concentration (Milford et al 2000; Attia 2004). Potassium has important role in translocation of assimilates to sink so if sugar beet plants cannot reach sufficient potassium, translocation of photosynthates from leaves to roots reduced (Hermans et al., 2006). When Table 2 and Figure 1 are examined, it is seen that root sugar content increases with increasing potassium application which is in parallel with previous studies. According to McDonnell et al. (1966) stated that the potassium fertilizers increased root sugar content of sugar beet and on the other hand according to many researchers, the application of potassium did not affect sugar content (Bee et al., 1997; Shalaby et al., 2002 Turhan and Piskin, 2005).

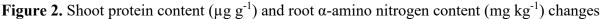
When results are examined in terms of the interaction between irrigation levels and potassium, although there is a decrease with the dose of 20 mg kg⁻¹ at the 33% irrigation level, root sugar content increased in parallel with the increasing potassium doses while it decreased at 80 mg kg⁻¹. The root sugar content increased parallel to the increasing potassium doses at the 66% irrigation level. According to Mubarak et al., (2016) increase in the level of potassium application at water sufficient level significantly increased plant growth, beet yield and industrial beet sugar content. The response of potassium under drought condition was also similar. Potassium could be used improve beet sugar content both under water-deficient as well as water-sufficient conditions. The most economically significant indicator in the sugar beet

production is white sugar content (Dadkhah 2005). White sugar content increased in drought condition about 58.86% in compare to normal condition (Habibi, 2011).

Our results are in parallel with Masri et al., (2015) study their results showed significant increase in root yield and white sugar yield by increasing irrigation water requirement from 50% up to 75 and 100%. A comparison of the plants irrigated at the level of 100% of the field capacity and stressed plants showed that the white root sugar content decreased by 53.21% and 65.13% respectively at 66% and 33% irrigation levels (Table 3). Topak et al. (2011) reported that root and white sugar yields of sugar beet significantly decreased with drought. In contrast to this study according to our results root white sugar content showed an important increment in response to the increasing levels of irrigation (Figure 1).

Increasing the rate of potassium application resulted in significant increase white sugar yields. (Ibrahim, 2002) potassium application increment improved sugar beet quality more than its productive quality. When Table 3 and Figure 1 are examined, it is seen that root white sugar content increases with increasing potassium application which is in parallel with previous studies. In this study, the highest root white sugar content (58.61 mg g⁻¹) was obtained at the dose of 10 mg kg⁻¹ potassium level, while the lowest (32.61 mg g⁻¹) was obtained at the dose of 80 mg kg⁻¹ potassium level.





When results are examined in terms of the interaction between irrigation levels and potassium, although there is a decrease with the dose of 20 mg kg⁻¹ at the 33% irrigation level, root white sugar content increased in parallel with the increasing potassium doses while it decreased at 80 mg kg⁻¹.

The root white sugar content increased parallel to the increasing potassium doses at the 66% irrigation level. El-Kammah (1995) stated that the interaction between drought periods and potassium on white sugar was significant our results parallel with these studies.

According to the results, shoot protein content has decreased with increasing irrigation levels (Table 5). Shoot protein content is lower in unstressed plants than plants grown under stress conditions. In this study, the highest shoot protein content (688 μ g g⁻¹) was obtained at the 33% irrigation level, while the lowest (473 μ g g⁻¹) was obtained at the 66% irrigation level.

Potassium has significant effect on protein synthesis, enzyme activation, water-relation and photosynthesis in plants (Marschner 1995). Potassium keeps normal balance between carbohydrates and proteins (Moustafa and Darwish, 2001; Monreal et al., 2007). In this study, the highest shoot protein content ($676 \ \mu g \ g^{-1}$) was obtained at the dose of 80 mg kg⁻¹ potassium

164

level, while the lowest (524 μ g g⁻¹) was obtained at the dose of 10 mg kg⁻¹ potassium level (Figure 2).

When Table 5 is examined, it is seen that shoot protein content has increased significantly with a increasing level of potassium under dorught (33% and 66%) condition. Similar results were obtained in previous studies they have reported a positive correlation between potassium content and amino acids (Zahoor et al., 2017). According to results, potassium plays a significant role in shoot protein content under drought stress.

The root α -amino nitrogen content decreased parallel to the increasing potassium doses while it increased at 80 mg kg⁻¹. Similar to our results Ferweez and Abo El Wafa (2004) stated that root α -amino nitrogen content were increased with increasing potassium. According to many researchers, the application of potassium did not affect root α -amino nitrogen content (Bee et all., 1997; Turhan and Pişkin, 2005).

When results are examined in terms of the interaction between irrigation levels and potassium, the root α -amino nitrogen content decreased under drought stress with increasing potassium concentrations while it increased in non-stressed plants.

5. CONCLUSION

According to the results of variance analysis, the effect of irrigation x potassium interaction on the shoot sugar content, root sugar content, root white sugar content, shoot protein content and root α -amino nitrogen content was found to be statistically significant.

Root sugar content and root white sugar content increased with potassium applications under drought conditions. The root α -amino nitrogen content under drought stress decreased with increasing potassium concentrations while it increased in non-stressed plants. It is suggested that there is a great potential of potassium use in sugar beet to produce quality beet for economical industrial sugar production. The shoot protein content increased with the increase in potassium applications under drought condition. This demonstrates the role of potassium in reducing the damage of drought-dependent protein synthesis. Thus, it can be said that potassium may play a critical role in reducing the negative effects of drought stress in sugar beet. Therefore, it is thought that keeping the K nutrition at a sufficient level for the plants grown in the regions where irrigation may be a problem can be beneficial in reducing the damage of drought stress.

Acknowledgments

This research is a part of the first author's Ph.D. thesis.

REFERENCES

- ADILOGLU, A. and GULER, M., 2002, Tekirdag-hayrabolu yöresinde yetiştirilen seker pancarının (*Beta Vulgaris L.*) beslenme durumunun belirlenmesi. S. Ü. Ziraat Fakültesi Dergisi, 16 (29):26–30.
- ASHRAF, M., 1994, Breeding for salinity tolerance in plants, Crit. Rev. Plant Sci., 13:17-42.
- ATTIA, K.K., 2004, Effect of saline irrigation water and foliar application with K, Zn and B on yield and quality of some sugar beet cultivars grown on a sandy loam calcareous soil, Workshop on "Agricultural Development in the Arab Nation, Obstacles and Solutions" January, 20-22, Assiut, Egypt.
- BEE, P.M., JARVIS, P.J. and ARMSTRONG, M.J., 1997, The effect of potassium and sodium fertiliser on sugar beet yield and quality, Proceedings of the 60th International Institute for Beet Research Congress, July, Cambridge (UK).
- BLUM, A., 1986, Breeding crop varieties for stress environments, Crit. Rev. Plant Sci., 2: 199–23.
- BRADFORD M.M., 1976. A rapid and sensitive method for the quantification of microgram quantities of protein utilizing the principle of protein dye binding, Analytical Biochemistry, 72, 248-254.
- CATTIVELLI, L., RIZZA F., BADECK F.W., MAZZUCOTELLI E., MASTRANGELO, FRANCIA, A.M.E., MARE, C., TONDELLI A. and STANCA. A.M., 2008, Drought tolerance improvement in crop plants: An integrated view from breeding to genomics, Field. Crop. Res., 105:1–14.
- DADKHAH, A.R. 2005, Response of root yield and quality of sugar beet (*Beta vulgaris* L.) to salt stress, Iran Agricultural Research, 23–24:33–42.

- DUBOIS, M., GILLES, K.A., HAMILTON, J.K., REBERS, P.A., SMITH, F., 1956, Colorimetric method for determination of sugars and related substances, Anal. Chem., 28, 350–356.
- DUDAL, R., 1976. Inventory of major soils of the world with special reference to mineral stress, Cornell Univ. Agric. Exp. Stn, Ithaca.
- EAKES, D.J., WRIGHT, R.D. and SEILER, R., 1991, Potassium nutrition and moisture stress tolerance of Salvia, HortScience, 26:422.
- EL-KAMMAH, M.A., 1995, Quantity of sugar beet biomass as affected by interrelationships of water irrigation regimes and fertilization, J. Agric. Sci., Mansoura University, 20: 5249–5263.
- FAROOQ, M., WAHID, A., KOBAYASHI, N., FUJITA, D. and BASRA S.M.A., 2009, Plant drought stress: Effects, mechanisms and management, Agron Sustain. Dev., 29:185– 212.
- FAYEZ, A.K. and BAZAID A.S., 2014, Improving drought and salinity tolerance in barley by application of salicylic acid and potassium nitrate, Journal of the Saudi Society of Agricultural Sciences, 13:45–55.
- FERWEEZ, H. and ABOELWAFA, A.M., 2004, Enhancing the productivity, quality and profitability of sugar beet using optimal levels and addition time of potassium fertilizer under middle Egypt conditions, Assuit J. Agric. Sci., 35(3), 108-127.
- GHAMARNIA, H., ARJI, I. SEPEHRI, S. NOROZPOUR, S. and KHODAEI. E., 2012, Evaluation and comparison of drip and conventional irrigation methods on sugar beets in a semiarid region, Journal of Irrigation and Drainage Engineering, 138:90-97.

AKSU & ALTAY / The Effects of Potassium Applications on Drought Stress in Sugar Beet: Part I. Sugar Beet Quality Components

- HABIBI, D., 2011, Evaluation of antioxidant enzymes activity in sugar beet genotypes under drought stress, Magnt Research Report, Vol.2 (3):225-238.
- HERMANS, C., HAMMOND, J.P., WHITE, P.J. and VERBRUGGEN, N., 2006, How to plants respond to nutrient shortage by biomass allocation? Trends in Plant Science, 11, 610–617.
- HOFFMANN, C.M., 2010, Sucrose accumulation in sugar beet under drought stress, Journal of Agronomy and Crop Science, 196: 243–252.
- IBRAHIM, B.S. 2006, Sugar beet types and some microelements in relation to yield and quality. MSc thesis, Faculty of Agriculture, Benha University Banha, Egypt.
- INTERNATIONAL Commission on Uniform Methods of Sugar Analysis. 2007. Method GS6-5, Determination of α-amino nitrogen by the copper method ('Blue number'). Verlag Dr. Albert Bartens, KG, Berlin.
- JALEEL, C.A., MANIVANNAN, P., WAHID, A., FAROOQ, M., AL-JUBURI, H.J., SOMASUNDARAM R. and VAM, R.P., 2009, Drought stress in plants a review on morphological characteristics and pigments composition, Int. J. Agric. Biol., 11:100-105.
- KARAMANOS, A.J. and PAPATHEOHARI. A.Y., 1999, Assessment of drought resistance of crop genotypes by means of the water potential index, Crop.Sci., 39:1792–1797.
- KEMMLER, G. and KRAUSS. A., 1989, Potassium and stress tolerance, Proceedings of the Workshop on The Role of Potassium in Improving. National Fertilizer Development Center, Islamabad, Pakistan, pp. 187–202.
- KIZIL, U., AKSU, S. and CAMOGLU G., 2018, Kontrollü ortamda bitkisel yetiştiricilik için arduino uyumlu bir toprak nemi izleme sistemi tasarımı, Comü Ziraat Fakültesi Dergisi, vol.6:131-139.

- LEVITT, J., 1980, Responses of plant to environmental stress: water, radiation, salt and other stresses, Academic Press, New York, 365.
- MAHMOUDA, E.S.A., HASSANIN, M.A., BORHAMB, T.I. and EMARAA E.I.R., 2018, Tolerance of some sugar beet varieties to water stress, Agricultural Water Management, 201, 144–151.
- MANSURI, M., BABAZADEH, H., EMDAD, M. R. and TALEGHANI, D., 2018, Effect of deficit irrigation management on qualitative and quantitative yield of sugar beet (*Beta Vulgaris* L.) in Karaj Iran, Applied ecology and environmental research, 16(1):455-466.
- MARSCHNER, H., 1995, Mineral nutrition of higher plants, 2nd Ed. Academic Press, San Diego, California, USA.
- MASRI, M.I., RAMADAN, B.S., EL-SHAFAI, A.M. and EL-KADY, M.S., 2015, Effect of water stress and fertilization on yield and quality of sugar beet under drip and sprinkler irrigation systems in sandy soil, Int. J. Agric. Sci., 5 (3), 414–425.
- MCDONNELL, P.M., GALLAGHER, P.A., KEARNEY, P. and CARROLL, P., 1966, Fertilizer use and sugar beet quality in Ireland, International Potash Institute, Bern, pp. 107-126.
- MILFORD, G.F.J., ARMSTRONG, M.J., JARVIS, P.J., HOUGHTON, B.J., BELLETT-TRAVERS, D.M., JONES, J. and LEIGH, R.A., 2000, Effect of potassium fertilizer on the yield, quality and potassium offtake of sugar beet crops grown on soils of different potassium status, Journal of Agricultural Science, 135, 1-10.

- MONREAL, J.A., JIMENEZ, E.T., REMESAL, E., MORILLO-VELARDE, R., GARCIA-MAURINO, S. and ECHEVARRIA, C. 2007, Proline content of sugar beet storage roots: Response to water deficit and nitrogen fertilization at field conditions, Environ. Exp. Bot., 60:267–267
- MOUSTAFA, S.N. and DARWISH, S.D., 2001, Biochemical studies on the efficiency use of some nitrogen fertilizers for sugar beet production, J. Agric. Sci. Mansoura Univ., 26: 2421–2439.
- MUBARAK, M.U., ZAHIR, M., AHMAD, S. and WAKEEL, A., 2016, Sugar beet yield and industrial sugar contents improved by potassium fertilization under scarce and adequate moisture conditions, Journal of Integrative Agriculture, 15(11): 2620–2626.
- REINEFELD, E., EMMERICH, A., BAUMGARTEN,G., WINNER, C. and BEISS, U., 1974, Zur Voraussage des Melassezuckers aus Rübenanalyssen, Zucker 27:2-15.
- RICHARDSON, A.D., AIKENS, M., BERLYN G.P. and MARSHALL. P., 2004. Drought stress and paper birch (*Betula papyrifera*) seedlings: effects of an organic biostimulant on plant health and stress tolerance, and detection of stress effects with instrument-based, noninvasive methods, Journal of Arboriculture, 30(1):52–61.
- SHALABY, M.T., DOMA, M.B., ABD-EL-LATIEF, F.A. and EL-SADIK, S.M., 2002, Agricultural, chemical and technological studies of potassium application on yield, chemical constituents and juice quality characteristics of sugar beet, J. Agric. Sci., Mansoura Univ., 27: 7503–7512.
- SHEHATA, M.M., AZER, S.A. and MOSTAFA, S.N., 2000, The effect of soil moisture stress on some sugar beet varieties, Egypt. J. Agric. Res., 78 (3), 1141–1160.
- TERZI, R. and KADIOGLU, A. 2006, Drought stress tolerance and the antioxidant enzyme system in ctenanthe setosa, Acta Biologica Cracoviensia Series Botanica, 48(2):89–96.
- TOPAK, R., SUHERI, S., and ACAR, B., 2011, Effect of different drip irrigation regimes on sugar beet (*Beta vulgaris* L.) yield, quality and water use efficiency in Middle Anatolian, Turkey, Irrig Sci, 29(1): 79-89.
- TURHAN, M. and PISKIN, A., 2005, Farklı dozlarda uygulanan potasyumun şeker pancarının verim ve kalitesine etkisi. Potassium and its importance in agriculture aymposium. Eskisehir. Turkey.
- UCAN, K., GENCOGLAN, C., 2004, The effect of water deficit on yield and yield components of sugar beet, Turk J Agric For, 28(3):163-172.
- WANG, X.G., ZHAO, H.Z.X, JIANG, J.C., LI, H.C., CONG, S., WU, D., CHEN, Y.Q., YU. H.Q. and WANG. C.Y., 2015, Effects of potassium deficiency on photosynthesis and photoprotection mechanisms in soybean (*Glycine max* L.), Journal of Integrative Agriculture, 14, 856–863.
- YONTS, C.D. 2011, Development of season long deficit irrigation strategies for sugar beet, International Sugar Journal, 113:728-731.
- YORDANOV, I., VELIKOVA, V. and TSONEV, T., 2003, Plant responses to drought and stress tolerance, Bulg. J. Plant Physiol, Special Issue:187–206.
- ZAHOOR, R., ZHAO, W., ABID, M., DONG, H. and ZHOU, Z., 2017, Title: Potassium application regulates nitrogen metabolism and osmotic adjustment in cotton (*Gossypium hirsutum* L.) functional leaf under drought stress, Journal of Plant Physiology, 215, 30–38.
- ZHANG, Z., WEIJING, Q and XIAOFANG L., 2009, Experimental guide of plant physiology, Beijing: Higher Education Press.

168